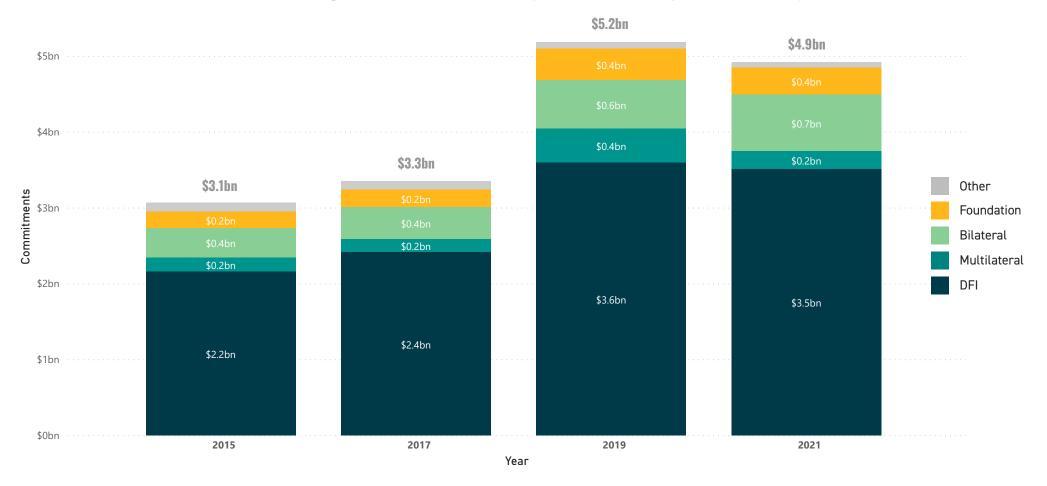
# How much international funding is going to support financial inclusion via multi-region / global projects?

2021 CGAP Cross-Border Funder Survey **REGIONAL SNAPSHOT** GLOBAL + MULTI-REGION PROJECTS



#### Trends in regional commitments (by funder subtype, 2015-2021)

Source: CGAP Cross-Border Funder Survey 2015-2021, n=31 funders

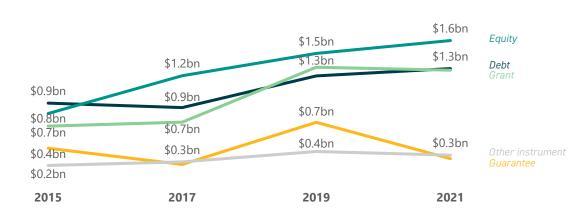
**Notes:** Data reflects project commitments converted to USD using end-of-year exchange rates. For further information, please refer to the Funder Survey methodology at https://www.cgap.org/sites/default/files/2023-03/CGAP\_Funder\_Survey\_2021\_Methodology.pdf.

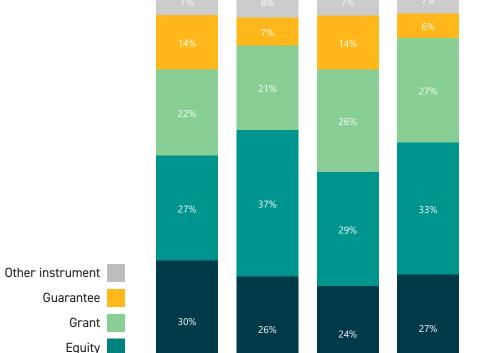


# How do international financial inclusion funders fund via multi-region / global projects?

#### **Financial inclusion funding instruments** (2015-2021)

#### Trends in commitments by instrument





Source: CGAP Cross-Border Funder Survey 2015-2021, n=31 funders

**Notes:** Data reflects project commitments converted to USD using end-of-year exchange rates. Other = if none of the specified instruments apply or the instrument is undefined.

**CGAP** 

#### Funding composition by instrument

**GLOBAL+ MULTI-REGION PROJECTS** | 2

2017

2019

2021

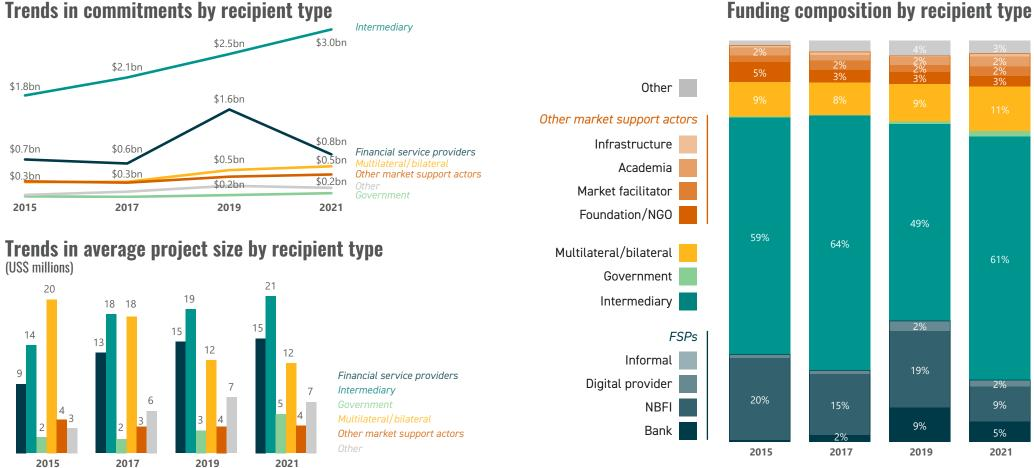
2015

Debt

2021 CGAP Cross-Border Funder Survey **REGIONAL SNAPSHOT** GLOBAL + MULTI-REGION PROJECTS

### Who do international financial inclusion funders fund via multi-region / global projects?

#### **Financial inclusion funding recipients** (2015-2021)



#### Funding composition by recipient type

2021 CGAP Cross-Border Funder Survey **REGIONAL SNAPSHOT** 

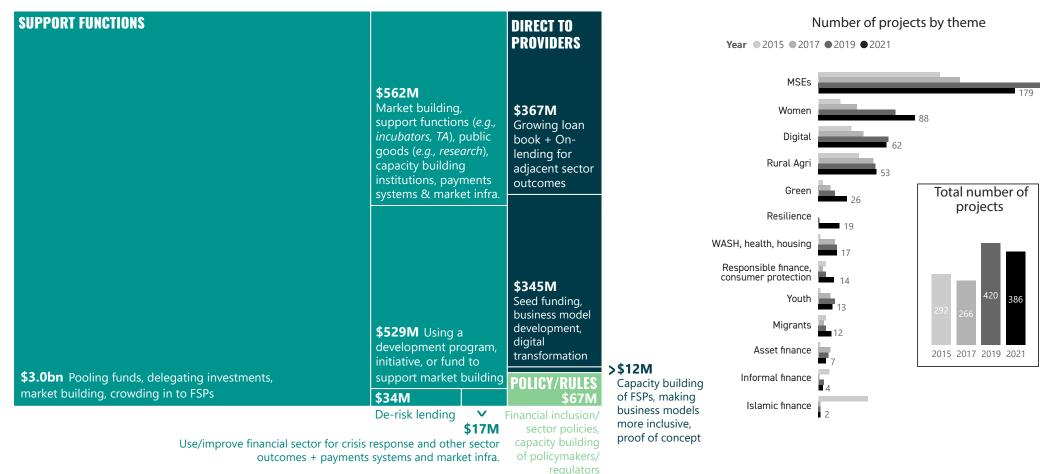
GLOBAL + MULTI-REGION PROJECTS

Source: CGAP Cross-Border Funder Survey 2015-2021, n=31 funders

Notes: Data reflects project commitments converted to USD using end-of-year exchange rates. FSPs = Financial service providers; NBFI = Non-bank financial institution.

### What do international financial inclusion funders fund via multi-region / global projects?

### **Commitments by funding purpose** (2021)



#### Source: CGAP Cross-Border Funder Survey 2015-2021, n=31 funders

**Notes:** Data reflects project commitments converted to USD using end-of-year exchange rates. New for 2021, funding purpose has been derived by cross-referencing a project's funding instrument(s) and primary recipient type. More than one theme may be associated with the same project. **MSEs** = Micro and small enterprises.; **Rural Agri** = Rural and agricultural finance. For full definitions of themes and further information on the funding purpose typology, please refer to the Funder Survey methodology at https://www.cgap.org/sites/default/files/2023-03/CGAP\_Funder\_Survey\_2021\_Methodology.pdf.



#### **GLOBAL+ MULTI-REGION PROJECTS** | 4

**Number of projects by theme** (2015-2021)

2021 CGAP Cross-Border Funder Survey **REGIONAL SNAPSHOT** GLOBAL + MULTI-REGION PROJECTS